
Document No: 30

Published at 17.00



CrowdStrike 24 Hours of Spa - Round 4

McLaren Trophy Europe

Race 1

Result List

Final Classification

30 June 2023 13:30:00

Stewards / Race Manage	ment	Weather Star	rt/Finish	Track Information	
STEWARD	Adrienne Watson	AIR	19.2°C	GREEN FLAG	13:34:31
STEWARD	lan Watson	TRACK	37.3°C	CHEQUERED FLAG	14:26:05
STEWARD	Francy Rys	CONDITIONS	Dry	SAFETY CAR PHAS	ΕΟ
RACE DIRECTOR	Trevor Williams	PRESSURE	993 hPa	FULL COURSE YELL	OW PHASE 0
CLERK OF THE COURSE	Roland Bruynseraede	AIR	19.4°C	TRACK NAME	Circuit de Spa Francorchamps
TECHNICAL DELEGATE	Robert Bassett	TRACK	39.7°C	TRACK LENGTH	7004m
CHIEF TIMEKEEPER	Steffen Ruhl/Daniel Schulze	CONDITIONS	Dry	TURN COUNT	19
		PRESSURE	993 hPa	TOTAL DISTANCE	140.08km
				FASTEST LAP:	#27. OBR - 2:25.912

STARTED: 15 CLASSIFIED: 14 NOT CLASSIFIED: 1 DISQUALIFIED: 0

Nr. Drivers	Team	Laps	Total Time	Gap	Kph	Lap	Time	Kph
Cl. Car	Entrant	-						•
1 6 M.Topham/J.Rowledge	Optimum Motorsport	.20	51:34.057		162.7	16	2:26.443	172.1
Arture McLaren Artura Trophy	Optimum Motorsport							
2 7 G.De Andres/T.Pintos Arture McLaren Artura Trophy	SMC Motorsport SMC Motorsport	20	51:55.169	21.112	161.5	2	2:27.076	171.4
3 23 I.Campbell/O.Webb Artura McLaren Artura Trophy	Greystone GT Greystone GT	20	51:55.593	21.536	161.6	18	2:26.148	172.5
4 27 T.Surgent/M.O Brien Artura McLaren Artura Trophy	Racelab Racelab	20	51:55.804	21.747	161.7	15	2:25.912	172.8
5 13 M.Al-Khalifa/ C.Hollings Artura McLaren Artura Trophy	Inari Motorsport Inari Motorsport	20	52:48.652	1:14.595	158.8	19	2:27.157	171.3
6 42 A.Jochems/C.Zwolsman Artura McLaren Artura Trophy	Equipe Verschuur Equipe Verschuur	20	53:26.268	1:52.211	157.2	20	2:27.437	171.0
7 93 D.Waddington/A.Wilcox Artura McLaren Artura Trophy	Inari Motorsport Inari Motorsport	20	53:53.703	2:19.646	156.1	16	2:28.213	170.1
8 15 D.Henrey 570S [°] McLaren 570S Trophy	7TSIX 7TSIX	19	51:38.259	1 LAP	154.4	8	2:34.042	163.6
9 74 S.Pendrigh/ S.White 570S McLaren 570S Trophy	Greystone GT Greystone GT	19	51:56.404	1 LAP	153.6	16	2:31.519	166.4
10 11 D.Foster/ B.Ellis 570S' McLaren 570S Trophy	One Motorsport One Motorsport	19	52:01.046	1 LAP	153.9	16	2:31.510	166.4
11 68 A.Morgan/ R.Trundley 570S McLaren 570S Trophy	Team Brit Team Brit	19	52:06.593	1 LAP	152.9	3	2:32.067	165.8
12 24 R.Martinez/J.Hepworth 570S McLaren 570S Trophy	Greystone GT Greystone GT	19	52:14.831	1 LAP	152.9	16	2:31.945	165.9
13 80 R.Trenka/J.Lancaster 570S McLaren 570S Trophy	Greystone GT Greystone GT	19	52:51.514	1 LAP	151.0	13	2:30.909	167.0
14 53 N.Langberg/ R.Kaiser 570S McLaren 570S Trophy	One Motorsport One Motorsport	. 19	53:10.101	1 LAP	150.2	13	2:30.730	167.2
Not classified								
77 M.Hopton /E.Hankey Arture McLaren Artura Trophy	Greystone GT Greystone GT	6	15:37.927	14LAPS	161.2	2	2:28.975	169.2

	Eastast lan of the race (Cor 27 driver Michael O Dries on las 45 Time 2.05 040 autor		
Car 80 Time Penalty 0,286 seconds		Car 27 driver Michael O Brien on lap 15. Time 2:25.912, average	speed 172.8 km/n.	
Car 11 Time Penalty 5 seconds - Tr			A Maria	
Steward: Adrienne Watson		Steward: Ian Watson	Steward: Francy Rys	
Awben	16:54	tim	trand	
	ver: 2.0		Page 1/1 printed: 30.6.202316	3:49





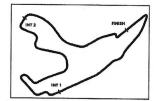






McLare

TROPH



CrowdStrike 24 Hours of Spa - Round 4 McLaren Trophy Europe

Race 1

McLaren

Class Result List

Circuit de Spa Francorchamps, Length: 7004m

Final Classification

30 June 2023 13:30:00

Stewards / Race Manage	ment	Weather Star	rt/Finish	Track Information	
STEWARD	Adrienne Watson	AIR	19.2°C	GREEN FLAG	13:34:31
STEWARD	lan Watson	TRACK	37.3°C	CHEQUERED FLAG	14:26:05
STEWARD	Francy Rys	CONDITIONS	Dry	SAFETY CAR PHASE	0
RACE DIRECTOR	Trevor Williams	PRESSURE	993 hPa	FULL COURSE YELLOW	PHASE 0
CLERK OF THE COURSE	Roland Bruynseraede	AIR	19.4°C	TRACK NAME Cit	rcuit de Spa Francorchamps
TECHNICAL DELEGATE	Robert Bassett	TRACK	39.7°C	TRACK LENGTH	7004m
CHIEF TIMEKEEPER	Steffen Ruhl/Daniel Schulze	CONDITIONS	Dry	TURN COUNT	19
		PRESSURE	993 hPa	TOTAL DISTANCE	140.08km
				FASTEST LAP:	#27. OBR - 2:25.912

STARTED: 15 CLASSIFIED: 14 NOT CLASSIFIED: 1 DISQUALIFIED: 0

Nr. Drivers		Team	Laps	Total Time	Gap	Kph	Lap	Time	Kph
Car		Entrant				•			
CLASS: 570S T	rophy								
Started: 7	Classified: 7	Not Classified: 0							
1 15 D.Henrey		7TSIX	19	51:38.259		154.4	0	2:34.042	163.6
McLaren 5	70S Trophy	7TSIX		J1.30.235		104.4	0	2:34.042	103.0
2 74 S.Pendrigh		Greystone GT	19	51:56.404	18.145	153.6	16	2:31.519	166.4
McLaren 5	70S Trophy	Greystone GT	10	51.50.404	10.145	155.0	10	2.31.319	100.4
3 11 D.Foster/B	.Ellis	One Motorsport	19	52:01.046	22.787	153.9	16	2:31.510	166.4
McLaren 5	70S Trophy	One Motorsport	10	52.01.040	22.101	155.9	10	2.31.510	100.4
4 68 A.Morgan/		Team Brit	19	52:06.593	28.334	152.9	2	2:32.067	165.8
McLaren 5	70S Trophy	Team Brit	15	52.00.555	20.004	152.9	3	2.32.007	0.001
5 24 R.Martinez	/J.Hepworth	Greystone GT	19	52:14.831	36.572	152.0	10	2:31.945	165.9
McLaren 57	70S Trophy	Greystone GT	13	52.14.051	30.372	152.9	10	2.31.945	105.9
6 80 R.Trenka/J	Lancaster	Greystone GT	19	52:51.514	1.13 255	151.0	10	2.20 000	107.0
McLaren 57	70S Trophy	Grevstone GT	15	52.51.514	1.13.255	151.0	15	2:30.909	167.0
7 53 N.Langberg		One Motorsport	19	53:10.101	1.21 940	150.2	12	2:30.730	167.2
McLaren 57	OS Trophy	One Motorsport	10	55.10.101	1.31.042	130.2	15	2.30.730	107.Z
CLASS: Artura ⁻ Started: 8	Classified: 7	Not Classified: 1							
1 6 M.Topham	J.Rowledge	Optimum Motorsport	20						
McLaren Ar	tura Trophy					100 7	40	0 00 1 10	470.4
2 7 G.De Andr		Ontimum Motorsport	20	51:34.057		162.7	16	2:26.443	172.1
	es/T.Pintos	Optimum Motorsport			01 110				
McLaren Ar	es/T.Pintos	SMC Motorsport	20	51:34.057 51:55.169	21.112			2:26.443 2:27.076	172.1 171.4
McLaren Ar 3 23 I.Campbell/	es /T.Pintos tura Trophy	SMC Motorsport SMC Motorsport	20	51:55.169		161.5	2	2:27.076	171.4
3 23 I.Campbell	es/T.Pintos tura Trophy O.Webb	SMC Motorsport SMC Motorsport Greystone GT					2		
3 23 I.Campbell	es/T.Pintos tura Trophy O.Webb tura Trophy	SMC Motorsport SMC Motorsport Greystone GT Greystone GT	20 20	51:55.169 51:55.593	21.536	161.5 161.6	2 18	2:27.076 2:26.148	171.4 172.5
3 23 I.Campbell/ McLaren Ar 4 27 T.Surgent/	es/T.Pintos tura Trophy O.Webb tura Trophy /I.O Brien	SMC Motorsport SMC Motorsport Greystone GT Greystone GT Racelab	20	51:55.169		161.5 161.6	2 18	2:27.076	171.4
3 23 I.Campbell/ McLaren Ar 4 27 T.Surgent/	es/T.Pintos tura Trophy O.Webb tura Trophy /I.O Brien tura Trophy	SMC Motorsport SMC Motorsport Greystone GT Greystone GT Racelab Racelab	20 20 20	51:55.169 51:55.593 51:55.804	21.536 21.747	161.5 161.6 161.7	2 18 15	2:27.076 2:26.148 2:25.912	171.4 172.5 172.8
3 23 I.Campbell/ McLaren Ar 4 27 T.Surgent/I McLaren Ar	es/T.Pintos tura Trophy O.Webb tura Trophy /I.O Brien tura Trophy a/C.Hollings	SMC Motorsport SMC Motorsport Greystone GT Greystone GT Racelab Racelab Inari Motorsport	20 20	51:55.169 51:55.593	21.536 21.747	161.5 161.6	2 18 15	2:27.076 2:26.148	171.4 172.5
 3 23 I.Campbell/ McLaren Ar 4 27 T.Surgent/ McLaren Ar 5 13 M.Al-Khalifa 	es/T.Pintos tura Trophy O.Webb tura Trophy /I.O Brien tura Trophy a/ C.Hollings tura Trophy	SMC Motorsport SMC Motorsport Greystone GT Greystone GT Racelab Racelab Inari Motorsport Inari Motorsport	20 20 20 20	51:55.169 51:55.593 51:55.804 52:48.652	21.536 21.747 1:14.595	161.5 161.6 161.7 158.8	2 18 15 19	2:27.076 2:26.148 2:25.912 2:27.157	171.4 172.5 172.8 171.3
 23 I.Campbell/ McLaren Ar 27 T.Surgent/I McLaren Ar 13 M.Al-Khalifa McLaren Ar 	es/T.Pintos tura Trophy O.Webb tura Trophy /I.O Brien tura Trophy a/C.Hollings tura Trophy (C.Zwolsman	SMC Motorsport SMC Motorsport Greystone GT Greystone GT Racelab Racelab Inari Motorsport Inari Motorsport Equipe Verschuur	20 20 20	51:55.169 51:55.593 51:55.804	21.536 21.747 1:14.595	161.5 161.6 161.7	2 18 15 19	2:27.076 2:26.148 2:25.912	171.4 172.5 172.8
 23 I.Campbell/ McLaren Ar 27 T.Surgent/I McLaren Ar 13 M.Al-Khalifa McLaren Ar 42 A.Jochemsa McLaren Ar 	es/T.Pintos tura Trophy O.Webb tura Trophy /I.O Brien tura Trophy a/C.Hollings tura Trophy /C.Zwolsman tura Trophy	SMC Motorsport SMC Motorsport Greystone GT Greystone GT Racelab Racelab Inari Motorsport Inari Motorsport Equipe Verschuur Equipe Verschuur	20 20 20 20 20 20	51:55.169 51:55.593 51:55.804 52:48.652 53:26.268	21.536 21.747 1:14.595 1:52.211	161.5 161.6 161.7 158.8 157.2	2 18 15 19 20	2:27.076 2:26.148 2:25.912 2:27.157 2:27.437	171.4 172.5 172.8 171.3 171.0
 23 I.Campbell/ McLaren Ar 27 T.Surgent/I McLaren Ar 13 M.Al-Khalifi McLaren Ar 42 A.Jochems, McLaren Ar 	es/T.Pintos tura Trophy O.Webb tura Trophy A.O Brien tura Trophy a/C.Hollings tura Trophy C.Zwolsman tura Trophy tura Trophy tura Trophy toon/A.Wilcox	SMC Motorsport SMC Motorsport Greystone GT Greystone GT Racelab Racelab Inari Motorsport Inari Motorsport Equipe Verschuur Equipe Verschuur Inari Motorsport	20 20 20 20	51:55.169 51:55.593 51:55.804 52:48.652	21.536 21.747 1:14.595 1:52.211	161.5 161.6 161.7 158.8	2 18 15 19 20	2:27.076 2:26.148 2:25.912 2:27.157	171.4 172.5 172.8 171.3
 23 I.Campbell/ McLaren Ar 27 T.Surgent/I McLaren Ar 13 M.Al-Khalifa McLaren Ar 42 A.Jochems McLaren Ar 7 93 D.Wadding McLaren Ar 	es/T.Pintos tura Trophy O.Webb tura Trophy A.O Brien tura Trophy a/C.Hollings tura Trophy C.Zwolsman tura Trophy tura Trophy tura Trophy toon/A.Wilcox	SMC Motorsport SMC Motorsport Greystone GT Greystone GT Racelab Racelab Inari Motorsport Inari Motorsport Equipe Verschuur Equipe Verschuur	20 20 20 20 20 20	51:55.169 51:55.593 51:55.804 52:48.652 53:26.268	21.536 21.747 1:14.595 1:52.211	161.5 161.6 161.7 158.8 157.2	2 18 15 19 20	2:27.076 2:26.148 2:25.912 2:27.157 2:27.437	171.4 172.5 172.8 171.3 171.0
 3 23 I.Campbell/ McLaren Ar 4 27 T.Surgent/I McLaren Ar 5 13 M.Al-Khalifa McLaren Ar 6 42 A.Jochems McLaren Ar 7 93 D.Wadding McLaren Ar Not classified 	es/T.Pintos tura Trophy O.Webb tura Trophy A.O Brien tura Trophy a/C.Hollings tura Trophy C.Zwolsman tura Trophy ton/A.Wilcox tura Trophy	SMC Motorsport SMC Motorsport Greystone GT Greystone GT Racelab Racelab Inari Motorsport Inari Motorsport Equipe Verschuur Equipe Verschuur Inari Motorsport Inari Motorsport	20 20 20 20 20 20	51:55.169 51:55.593 51:55.804 52:48.652 53:26.268 53:53.703	21.536 21.747 1:14.595 1:52.211 2:19.646	161.5 161.6 161.7 158.8 157.2 156.1	2 18 15 19 20 16	2:27.076 2:26.148 2:25.912 2:27.157 2:27.437 2:28.213	171.4 172.5 172.8 171.3 171.0 170.1
 23 I.Campbell/ McLaren Ar 27 T.Surgent/I McLaren Ar 13 M.Al-Khalifa McLaren Ar 42 A.Jochems McLaren Ar 7 93 D.Wadding McLaren Ar 	es/T.Pintos tura Trophy O.Webb tura Trophy A.O Brien tura Trophy a/C.Hollings tura Trophy C.Zwolsman tura Trophy tura Trophy tura Trophy tura Trophy	SMC Motorsport SMC Motorsport Greystone GT Greystone GT Racelab Racelab Inari Motorsport Inari Motorsport Equipe Verschuur Equipe Verschuur Inari Motorsport	20 20 20 20 20 20	51:55.169 51:55.593 51:55.804 52:48.652 53:26.268	21.536 21.747 1:14.595 1:52.211 2:19.646	161.5 161.6 161.7 158.8 157.2 156.1	2 18 15 19 20 16	2:27.076 2:26.148 2:25.912 2:27.157 2:27.437	171.4 172.5 172.8 171.3 171.0

Fastest lap of the class. Car 27 driver Michael O Brien on lap 15. Time 2:25.912, average speed 172.8 km/h.

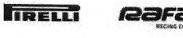
Car 80 Time Penalty 0,286 seconds - Short Pitstop

Car 11 Time Penalty 5 seconds - Track Limits

Asurafin

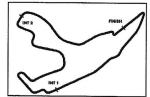
ver: 2.0

Page 1/ 2 printed: 30.6.2023 16:49



RICHARD MILLE





CrowdStrike 24 Hours of Spa - Round 4 McLaren Trophy Europe

Race 1



Class Result List

Circuit de Spa Francorchamps, Length: 7004m

Final Classification

30 June 2023 13:30:00

Nr. Drivers	Team	Laps Total Time	Gap Kph	Lap	Time	Kph
Car	Entrant		1. 1. 1. 1.			

